

South Bay Foundry

SP TREE GRATE FRAME

CUSTOMER WORKSHEET

WWW.SOUTHBAYFOUNDRY.COM

PHONE: (619) 956-2780 FAX: (619) 956-2788

CUSTOM	TDFF	CDATE	FDVV	OPDED	FORM
COSICINI	IKEE	GRAIL	FRAIVIE	ORDER	FURIVI

TREE GRATE ID NUMBER:	
LENGTH AND INSTALLATION OPTION FOR EACH A) LENGTH:	H SIDE:
BOLT DOWN PADS: YES NO	4 8
FINISH (CHECK ONE): □ POWDER COAT; COLOR: □ HOT DIP GALVANIZED ASTM A123 □ MILL	
TREE GRATE DIMENSIONS: DEPTH: OPENING:	OPENING HALABO
GENERAL INFORMATION *MATERIAL: STEEL ASTM A36 *TREE GRATE FRAMES 60" AND LARGER WILL HAVE REMOVABLE SUPPORTS INSTALLED FOR STABILITY DURING FABRICATION, FINISHING, AND INSTALLATION. THESE SUPPORTS CAN BE EASILY REMOVED IN THE FIELD AFTER INSTALLATION.	APPROVED BY: TITLE: AGENCY: DATE:



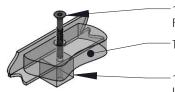
South Bay Foundry

WWW.SOUTHBAYFOUNDRY.COM

PHONE: (619) 956-2780 FAX: (619) 956-2788

SP TREE GRATE FRAME

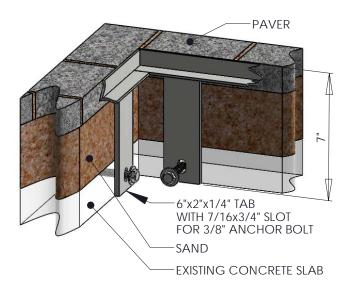
INSTALLATION OPTIONS
RF STYLE



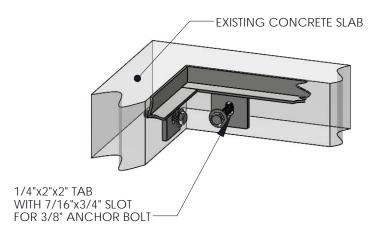
-1/4-20 x 1 1/2" ST.STL. FLATHEAD SOCKET CAP SCREW

TREE GRATE

1" CUBE WELDED TO FRAME INSTALLER TO DRILL AND TAP FRAME AND GRATE IN FIELD BOLT DOWN PADS
OPTIONAL FOR ANY STYLE FRAME



STYLE RFP RETROFIT PAVER INSTALLATION



STYLE RF RETROFIT SLAB INSTALLATION

GENERAL INFORMATION

*MATERIAL: STEEL ASTM A36
*TREE GRATE FRAMES 60" AND LARGER WILL HAVE REMOVABLE
SUPPORTS INSTALLED FOR STABILITY DURING FABRICATION, FINISHING,
AND INSTALLATION. THESE SUPPORTS CAN BE EASILY REMOVED IN
THE FIELD AFTER INSTALLATION.

BY:

TITLE:

AGENCY:

DATE: